## MAGNET LATCHING UALUES



# Series 20 >> Model 24

### 3-Way Normally Open Magnet Latching Valve

This type of valve is often used in remote areas where continuous power may not be available or with battery-powered portable equipment where power capacity is limited. It is also valuable in equipment where coil heating, due to continuous application of power, is undesirable. Air and other fluids compatible with standard Buna seals. Hot water, steam, gasoline, oils, some hydraulic fluids, and many other media require special seal materials.

- Meets today's demand for economy of space.
- Uses power only during latching and un-latching.
- Great for medical and chemical analyzers.

### **OPERATING CONDITIONS**

**Media:** Air, water, and other fluids compatible with standard Buna seals. Hot water, steam, gasoline, and many oils require special seal materials. (Series 20 pressure ratings may change due to the viscosity of the liquid.)\*

**Valve Temperature Range:** Standard Valves -  $0^{\circ}F$  (- $18^{\circ}C$ ) to  $104^{\circ}F$  ( $40^{\circ}C$ ) ambient;  $0^{\circ}F$  (- $18^{\circ}C$ ) to  $150^{\circ}F$  ( $65^{\circ}C$ ) media. Optional Valves - can tolerate much higher or much lower ambient and media temperatures.

Maximum Operating Pressure Differentials: See table on proceeding page.

Burst Pressure: 5000 PSI

Leakage: Bubble tight for standard valves.

Vacuum: To 5 Microns\*

### **ELECTRICAL CHARACTERISTICS**

Coil Voltage: 6 to 60V DC

Nominal Power: DC - 10.0 Watts

**Coil Construction:** Molded Class B with DIN 43650 Form A Connector (Std.), Leadwires (Opt.) For your convenience we have the female DIN style mating connector No. 20-198\*\* available for an additional fee.\*

Typical Response Time on Air: Approximate 30 millisecond pulse to energize and de-energize.

Operating Speed: Up to 600 CPM

#### MECHANICAL CHARACTERISTICS

**Body:** Stainless Steel (Std.) or Brass (Opt.) **Internal Components:** Stainless Steel

Elastomers: Nitrile (Buna) (Std.). Many other elastomers available.\*

Orifice Diameter: See table on proceeding page.

Porting: Standard 1/8" and 1/4" NPT (other ports available).\*

**Housing:** Leadwires and DIN Style Connector. **Listings:** Most valves are UL and CSA listed.\*

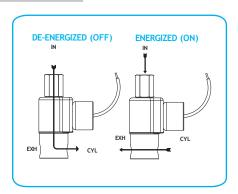
Life Expectancy: Millions of cycles, depending on application, lubrication, etc.

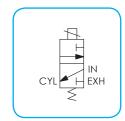
Valve Weight: 1.2 lb average

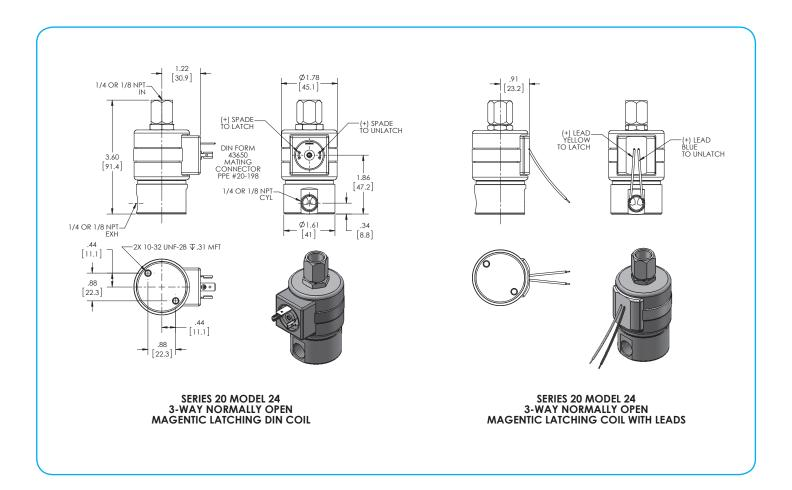
Repair Packs: See table on proceeding page.

Options: Alternate Port Locations, Metering and Alternate Elastomers.\*

\* Consult representative or factory for options and specifications.







## **VALVE SPECIFICATIONS**

MAX. OPER.					VALVE NUMBER			
PRESS. DI	IFF. ORIFICE SIZE CV FACTOR				DIN COIL		GROMMET HOUSING	
DC	N.O.	N.C.	N.O.	N.C.	1/8 NPT PORTS	1/4 NPT PORTS	1/8 NPT PORTS	1/4 NPT PORTS
400	1/32	1/32	.024	.024	24GG7XELM	24GG9ZELM	24GG7XGLM	24GG9ZGLM
150	3/64	1/16	.052	.095	24HJ7XELM	24HJ9ZELM	24HJ7XGLM	24HJ9ZGLM
100	1/16	1/16	.095	.095	24JJ7XELM	24JJ9ZELM	24JJ7XGLM	24JJ9ZGLM
100	1/16	3/32	.095	.156	24JK7XELM	24JK9ZELM	24JK7XGLM	24JK9ZGLM
100	1/16	1/8	.095	.214	24JN7XELM	24JN9ZELM	24JN7XGLM	24JNZZGLM
75	3/32	1/8	.156	.214	24NKN7XELM	24KN9ZELM	24KN7XGLM	24KN9ZGLM

WHEN ORDERING VALVES OR REPAIR PACKS ADD VOLTAGE AND FREQUENCY TO COMPLETE VALVE NUMBER. EXAMPLES: VALVE (24JJ7XELM-12/DC) REPAIR PACK (K24JJXL-DC).